

East African Journal of Forestry & Agroforestry

eajfa.eanso.org Volume 4, Issue 1, 2019 ISSN: 1346-5637



Original Article

Trade-Off Between Agroforestry and Ecosystem Services among Smallholder Farmers in Machakos County, Kenya

Benjamin Mutuku Kinyili¹, Dr. Ezekiel Ndunda² & Dr. Esther Kitur³

Article history:

Received: 27 Jul 2019 Accepted: 30 Aug 2019 Published: 02 Oct 2019

Keywords:

Agroforestry, Ecosystem Services, Supporting Functions, Regulatory Functions, Provisioning Functions, Cultural Functions, Livelihoods

ABSTRACT

Agroforestry provides multiple ecosystem services. The understanding of the relationships between it and the ecosystem services can help to lessen undesired trade-offs. The aim of this study was to determine the trade-offs between agroforestry and ecosystem services among smallholder farmers in Machakos County, Kenya. This study demonstrated that smallholder farmers who had adopted agroforestry in the semi-arid areas of Machakos County achieved several ecosystem services from the practice. Ecosystem services supporting functions included nutrient recycling and soil formation which were the most important. These were followed by regulatory functions (soil erosion control, water infiltration, microclimate regulation, flood control and disease/pest control). Provision of ecosystem services such as fuelwood, fruit, nuts, poles, timber and fodder was the third most important function as perceived by the local community members while the least was cultural functions that are rarely performed within the agroforestry ecosystems. Given the low knowledge of the entire range of agroforestry ecosystem services in the area, there should be concerted effort to educate the local community members about the wide range of ecosystem services to maximize the exploitation of these services from agroforestry.

INTRODUCTION

Smallholder farmers practicing agroforestry integrate woody vegetation (trees or shrubs) with crop and/or animal production in a parcel of land to the benefit of the farmer. To optimize planning and decision-making about smallholder agroforestry adoption and practices, knowledge of the accrued

ecosystem services beneficial to the local community members is important (Fagerholm *et al.*, 2016). Evidently, agroforestry provides suits of ecosystem services such as timber, food, fuel wood, fodder, ornamental and medicinal resources, or indirect benefits comprising services such as carbon sequestration, soil and water regulation and habitat for pollinating species and wildlife (Amare *et al.*,

¹Kenya Forest Services, PO Box 2501-30100, Eldoret, Kenya, <u>bmkiniyili@yahoo.com.</u>

²Kenyatta University, PO Box 43844 – 00100, Nairobi, Kenya, <u>estherkitur2015@gmail.com.</u>

³Kenyatta University, PO Box 43844 – 00100, Nairobi, Kenya, ezndunda@gmail.com

2019; Fagerholm, 2016; Quandt *et al.*, 2018). These ecosystem services are generally in four categories as provisioning (e.g. production of food or fibre); regulating (control of climate or pests and diseases); supporting (e.g., nutrient cycling and plant pollination), and cultural (e.g. recreational, spiritual or aesthetic).

The nature of these ecosystem services and their link with human well-being has increasingly been the subject of increasing research (Brown et al., 2018; Daw et al., 2016; Fedele et al., 2017). These stem from the recognition that economic and social components must be understood jointly and taking cognizance of the feedbacks and trade-offs between them (Hori & Makino, 2018; Mace et al., 2018; Turkelboom et al., 2018). The underlying assumption is that the provision of these ecosystem services will automatically translate improvement of the livelihood of the smallholder agroforestry adopters (Quandt et al., 2018). However, in some studies, it has been established that ecosystem services tend to only provide marginal sustenance to livelihoods wellbeing and/or prevent households from acceding further to abject poverty, rather than actively contributing to a steady improvement of the situation for the household (Feintrenie et al., 2019). Most of the studies dealing with ecosystems and their impacts on the socio-economic wellbeing are often valuation studies. For example, Kay et al. (2019) Mercer et al. (2017) and Temesgen et al. (2018) studies focused on assessing the value (usually monetary) value of ecosystem services and their utilization. Valuation and monetary contribution of ecosystem services appear to work well in developed countries where detailed valuation tools are available but rarely work in developing countries especially in Africa.

Garrity (2004) and Owombo *et al.* (2018) posit that the adoption and practice of agroforestry has increased among smallholder farmers in the developing countries especially in the Sub Saharan Africa There are several reports that indicate that African agroforestry systems improve energy, food and housing conditions through tree domestication (Benjamin *et al.*, 2018; Ofori *et al.*, 2014; Temesgen *et al.*, 2018). Nonetheless, little attention has been accorded to comprehending whether the

local community members comprehend the ecosystem services and the trade-offs between ecosystem services and livelihood in smallholder agroforestry.

Large parts of the African landscape fall under the arid and semi-arid area characterized by prolonged droughts and scarcity of water and food (Huang et al., 2016). There are several studies that have denoted an increased agroforestry adoption in the semi-arid areas (Iiyama et al., 2017; Quandt et al., 2017). In the semi-arid areas of Kenya, there have been concerted efforts to encourage adoption of agroforestry practices to help in building and enhancing the livelihood resilience to floods and drought (Maluki et al., 2016; Quandt et al., 2017). However, there has been little attempt at establishing the balances between the adoption of agroforestry and knowledge of the ecosystem services. Despite the increased recognition and advocacy on the multi-dimensionality livelihood, most studies have remained limited to the income and assets accruing from the agroforestry systems side-lining the combination with non-economic impacts to poverty (Benjamin & Sauer, 2018). Few researches have empirically attempted to evaluate relationships at lesser levels than a macro or aggregate as most ignore investigating the existence of any ecosystem benefits to the poor especially in developing countries.

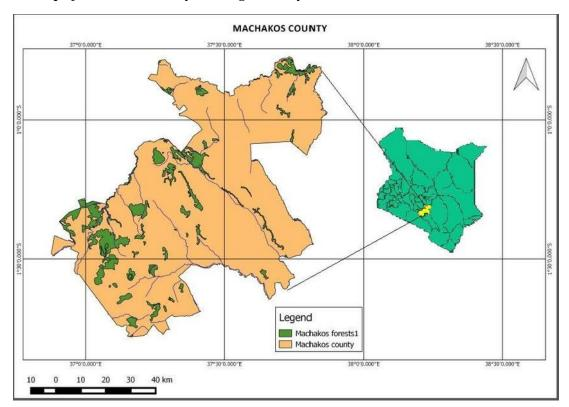
Ouestions about the nature of the nexus between the adoption of agroforestry systems, ecosystem services and their link to the multiple scopes of destitution as well as about the mechanisms and consequences on different aspects of well-being resulting from the alteration of the ecosystem provision. According to Liebenow et al. (2012), it is imperative to determine causal pathways and relationships most importantly with respect to the development of apt and effective policies potent enough to translate to both the poverty alleviation and sustainable management of ecosystem services. Therefore, the aim of this study was to determine the indigenous knowledge of the ecosystems services from agroforestry and its links to rural livelihood in semi-arid area in Kenya.

MATERIALS AND METHODS

The study was conducted in Machakos County (Figure 1) which covers an area of 5,953 km². It lies between latitudes 0°45′ South and 1°31′ South and longitudes 36°45′ East and 37°45′ East. Most of the land is semi-arid with a population of 1,098,584 as per the 2009 Kenya National census (Kenya National Bureau of Statistics, 2010). Administratively the county is divided into 11 divisions: Kalama, Kangundo, Kathiani, Machakos Central, Masinga, Matungulu, Mavoko, Mwala, Ndithini, Yathui and Yatta. In terms of political

structure, the county has eight constituencies including Kangundo, Kathiani, Machakos Town, Masinga, Matungulu, Mavoko, Mwala and Yatta. The overlap between division and constituency is sometimes not clear and constituencies are in some cases referred to as sub counties. Among the division and constituencies, Kathiani, Mavoko and Machakos Town practice agroforestry. Four sites where agroforestry is practiced included Mua (Mavoko, Machakos Town and Kathiani) and Iveti Hills (Machakos Central and Kathiani), Kima-Kimwe and Kalama in Machakos Constituency.

Figure 1: Map of Machakos County showing the study area



The local climate is semi-arid with hilly terrain and an altitude of 1000 to 2100 metres above sea level. The area is composed of hilltops rising to 1594-2100 m above sea level. The annual average rainfall is 1000 mm (range, 500 mm to 1300 mm) and is bimodal; short rains occur in October to December and long rains from March to May. Temperatures range between 18.7 °C and 29.7 °C. The soils are well-drained shallow dark red volcanic on hilltops and clay soils in the plains. Irrigation farming is practiced utilizing the permanent rivers and streams

that flow from the hilltop catchment areas towards South Eastern to join Athi River. Crops such as maize, beans, pigeon peas, vegetables are dominant. Dairy and beef cattle, sheep, and goats are the major livestock kept.

RESEARCH DESIGN

This study was conducted through an exploratory survey design. Surveys are normally used to systematically gather factual quantifiable

information necessary for decision-making (Nardi, 2018). Surveys are efficient methods of collecting descriptive data regarding the characteristics of populations, current practices and conditions or needs. They also help to gather information from large populations by use of samples hence cutting down on costs. Survey research design was adopted in this study in order to capture descriptive data from selected samples and generalize the findings to the populations from which the sample was drawn.

The study targeted household heads from Mua Hills (Mavoko, Machakos Town and Kathiani), Iveti Hills (Machakos Central and Kathiani), Kima-Kimwe and Kalama Hills in Machakos constituencies. Since the actual population was not easy to determine due to changes in the rate of adoption with respect to time, the sample size of the households adopting agroforestry as earlier established in the region was used. According to Nzilu (2015), 80% of the households had adopted agroforestry in Mwala (Machakos County). The appropriate sample size was therefore computed using the formula described in Mugenda and Mugenda (Mugenda and Mugenda, 2003): n = $\frac{z^2p(1-p)}{d^2}$; where *n* is the desired sample size, *z* is the z score at the required confidence level $\alpha = 0.05$ (1.96), p is the proportion in the target population assumed to be adopters, d is permissible marginal error (the level of statistical significance, set at $\alpha =$ 0.05). Using the values of z, p and d, the value of n

$$n = \frac{1.96^{2} \times 0.8(1 - 0.8)}{0.05^{2}} = 245 .86 \approx 246$$

was computed as follows

The sample size was 246 but the research assistance who hail from the area also provided additional information resulting in 248 respondents. Samples were selected through stratified, random sampling at each of the selected spatial units and used to identify the adopters and non-adopters. Adopters were households practicing any form of agroforestry.

This study used primary data. Data on income, expenditure and rural livelihood among the respondents was collected using structured

researcher administered questionnaires. designing of the instruments was such that they endeavoured to ensure an in-depth exploration of personal views, feelings and opinions on agroforestry and benefits accrued. Before data collection, the respondents were contacted in advance and asked to organize their time for the research. Two research assistants were recruited and trained to aid in the collection of collection. The questionnaires were administered by physical drop and pick by the researcher and two research assistants. The researcher personally administered the instrument. The researcher made prior visits to assist in defining timings and distribution of research instruments. The researcher developed the research instruments based on examining the research objectives and the related literature. The salience of the instruments was sought through expert judgment. The experts examined the face, content and construct validities in order to determine whether items measured what they were supposed to determine. They established whether the numbers of items are adequate for the purpose intended researcher and thus their expert judgments ensured validity of the instruments. The reliability of instruments was established through a pilot study among 12 household members who did not participate in this study. The results of the study were used to compute the reliability of the instruments. Cronbach's coefficient alpha was used to determine the reliability of the instruments (Bonett & Wright, 2015). The study considered the instrument reliable and acceptable if the computation yielded a reliability coefficient of 0.7 and above. For this study, the reliability coefficient was 0.83, which was determined to be suitable for the research. All questionnaire data were coded into Statistical Package for Social Sciences (SPSS 23) for analysis. Differences in rural income, expenditure and livelihood were evaluated using chi-square analysis and ANOVA. All analyses were declared significant at P < 0.05.

RESULTS AND DISCUSSION

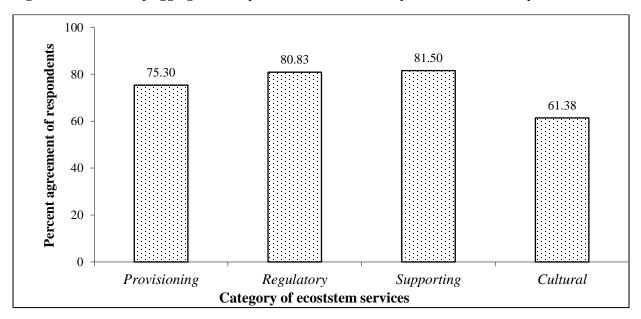
The ecosystem services by the smallholders who adopted agroforestry practices are shown in *Table 1*.

Table 1: Ecosystem services by the smallholder farmers who adopted agroforestry practices

Category of	Specific ecosystem	Frequency of responses				
services	services	Strongly Disagree	Disagree	Uncertain	Agree	Strongly Agree
Provisioning	Fuel wood	9	0	7	68	40
	Timber	29	2	7	63	23
	Poles	19	4	8	75	18
	Fodder	21	4	9	71	19
	Fruits and Nuts	13	8	16	61	26
Regulatory	Soil erosion control	4	1	11	76	32
	Water infiltration	3	2	10	79	30
	Micro climate	3	1	12	68	40
	Flood control	6	14	16	61	27
	Disease/pests control	7	18	17	59	23
Supporting	Nutrient Recycling	3	1	14	79	27
	Soil formation	3	4	22	72	23
Cultural	Spiritual	76	8	10	25	5
	Recreation	9	2	17	74	21
	Education	40	5	14	56	9
	Aesthetic	34	2	10	58	20

The computed percentages rank scores of the value of the aggregated ecosystem services obtained by the local community members are provided in Figure 2.

Figure 2: The value of aggregated ecosystem services obtained by the local community members



Based on calculated percent rank scores, the most common benefit derived from the local community members was ecosystem-supporting functions (81.5%) followed by regulatory functions (80.8%). Provisioning ecosystem service was the third most important function as perceived by the local community members (75.3%) while the least was cultural functions (61.4%).

Smallholder agroforestry contribution to multiple ecosystem services that support the rural livelihood of smallholder farmers is widely recognized. Given the dearth of information on local knowledge of the ecosystem services in semi-arid drylands within Sub Saharan Africa, this study determined the local community understanding of the ecosystem benefit derived from smallholder agroforestry in Machakos in Kenya. The study established that ecosystem supporting functions, which included nutrient recycling and soil formation, were the most important (see *Table 1*). This is one of the reasons often stated for the adoption of agroforestry with a

view of provision of services such as climate regulation and restoration of soil quality (Edwards et al., 2014; Lal, 2015). A study by Edwards et al. (2014) established that improved soil fertility was perceived as the main benefit derived from practicing agroforestry. However, in other studies in the Sub Saharan Africa, ecosystem supporting function is often lowly ranked by local community members due to lack of knowledge about nutrient recycling and soil formation (Corbeels et al., 2019; Jose & Bardhan, 2012), which also concur with other studies in the Amazon basin (Pinho et al., 2012). Therefore, it is inherent that the poor quality of soil and nutrient levels in the area (Maluki et al... 2016) makes local knowledge of any activity that helps to improve the soil a priority.

The study also determined the percent rank scores for each of the individual provisioning ecosystem services among the local community respondents (*Figure 3*).

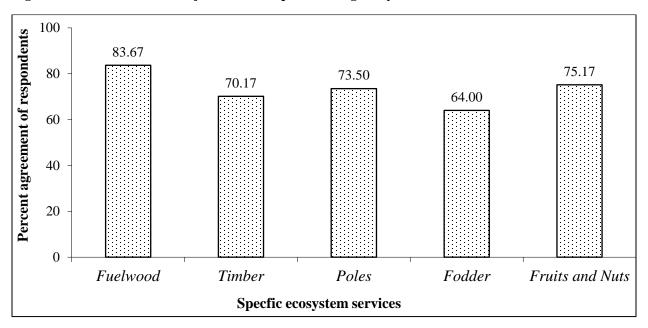


Figure 3: Percent rank scores for individual provisioning ecosystem services

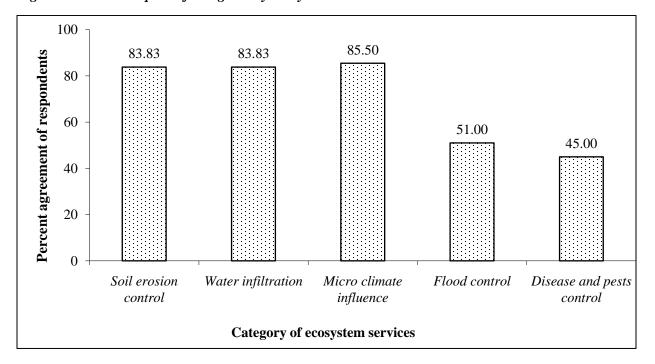
According to computed aggregated Likert scoring scheme used, the highest percentage rank on ecosystem provisioning services among the local community members was fuelwood (84%), followed by fruit and nuts (75%), poles (74%), timber (70%) and least for fodder (64%).

Provisioning ecosystem services such as fuelwood, fruit and nuts, poles, timber and fodder was the third most important function as perceived by the local community members. These ecosystem services have been highlighted as of great importance when it comes to fuelwood for energy

in the region (Maingi, 2019) and within the sub Saharan Africa (Toth *et al.*, 2017). In support of the current study, provisioning functions including the provision of fuel wood, timber, poles, fodder and fruits are often ranked as the most important services derived from agroforestry (Waldron *et al.*, 2017).

The percent rank scores for individual ecosystem regulatory services among the respondents were also determined (*Figure 4*) where it was established that the highest percentage rank on the ecosystem regulatory functions was micro-climate regulation (85%), followed by soil erosion control (83.5%), water infiltration (83%), flood control (51%) and least for disease and pest control (44%).

Figure 4: Percent response for regulatory ecosystem services



Regulatory functions (soil erosion control, water infiltration, microclimate regulation, flood control and disease/pest control) were the second most important ecosystem services. The use of agroforestry as mitigation for climate change among smallholder farmers is a practice now gaining much relevance (Mbow et al., 2014) which has also been practiced within the region in the past (Quandt et al., 2018). The region also has incidences of soil erosion which is high due to the hilly terrain of the study area (Baaru & Gachene, 2016; Karuma et al., 2014), the climate in the region is also quite hot and dry and therefore agroforestry practices will modify this microclimate to noticeable levels. Moreover, frequency of flooding was often high and therefore any action

of the agroforestry crops towards control of floods would easily be noticed by the local community members.

The highest percentage rank on the ecosystem supporting functions among the local community members was nutrient cycling (83%) followed by soil formation (81%). The percent rank scores for individual ecosystem cultural functions among the respondents are shown in *Figure 5*. Based on the aggregated Likert scoring scheme, the highest percentage rank on the ecosystem cultural functions among the local community members was for recreation (77.5%), followed by aesthetic function (66.7%), education (54%) and least in spiritual functions (41.2%).

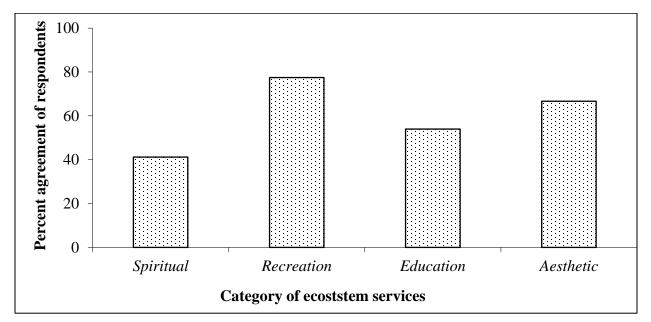


Figure 5: Percent response for cultural ecosystem services

A general tendency in ecosystem service assessments, depicted by the recent literature, is that the measurement of cultural services lags behind the regulating, provisioning, and supporting services categories (Meijer *et al.*, 2015). Most households in the area are currently moving away from several cultural undertakings and therefore it seems that there was not much importance attached to the cultural practices except for recreation, which is not considered a very strong cultural value.

CONCLUSION

This study demonstrates that smallholder farmers, who had adopted agroforestry in the semi-arid areas of Machakos in Kenya, achieved several ecosystem services from the practice. Ecosystem supporting functions including nutrient recycling and soil formation were the most important followed by regulatory functions (soil erosion control, water infiltration, microclimate regulation, flood control and disease/pest control). Provisioning ecosystem services such as fuelwood, fruit and nuts, poles, timber and fodder was the third most important function as perceived by the local community members while the least was cultural functions that are rarely performed within the agroforestry ecosystems. Given the low knowledge of the entire range of agroforestry ecosystem services in the

area, there should be concerted effort to educate, create awareness, training and sensitize the local community members, smallholder farmers, stakeholders and County and National Governments the wide range of ecosystem service to maximize the provision of these services from agroforestry.

ACKNOWLEDGEMENTS

The Kenya Organization for Environmental Education (KOEE) through Faith Based Climate Change Education for Sustainable Development (FBCCESD) financed this study while Kenya Agricultural and Livestock Research Organization (KALRO) designed this study and help in the training of research assistants, field data collection and analysis. The Kenya Forest Service (KFS) assisted in identification of active agroforestry adopters who participated in this study. We thank the local community members who agreed to sacrifice their time to respond to the questionnaires.

REFERENCES

Amare, D., Wondie, M., Mekuria, W., Darr, D. (2019). Agroforestry of Smallholder Farmers in Ethiopia: Practices and Benefits. *Small-scale Forestry*. 18. 39-56.

- Baaru, M., Gachene, C. (2016). Community empowerment through participatory resource assessment at Kathekakai settlement scheme, Machakos County, Kenya. *International Journal of Sociology and Anthropology*. 8. 15-22.
- Benjamin, E.O., Sauer, J. (2018). The cost effectiveness of payments for ecosystem services—Smallholders and agroforestry in Africa. *Land use policy*. 71. 293-302.
- Benjamin, E.O., Ola, O., Buchenrieder, G. (2018). Does an agroforestry scheme with payment for ecosystem services (PES) economically empower women in sub-Saharan Africa? *Ecosystem services*. 31. 1-11.
- Bonett, D.G., Wright, T.A. (2015). Cronbach's alpha reliability: Interval estimation, hypothesis testing, and sample size planning. *Journal of Organizational Behavior*. 36. 3-15.
- Brown, S.E., Miller, D.C., Ordonez, P.J., Baylis, K. (2018). Evidence for the impacts of agroforestry on agricultural productivity, ecosystem services, and human well-being in high-income countries: a systematic map protocol. *Environmental Evidence*. 7. 24.
- Corbeels, M., Cardinael, R., Naudin, K., Guibert, H., Torquebiau, E. (2019). The 4 per 1000 goal and soil carbon storage under agroforestry and conservation agriculture systems in sub-Saharan Africa. *Soil and Tillage Research*. 188. 16-26.
- Daw, T., Hicks, C., Brown, K., Chaigneau, T., Januchowski-Hartley, F., Cheung, W., Rosendo, S., Crona, B., Coulthard, S., Sandbrook, C. (2016). Elasticity in ecosystem services: exploring the variable relationship between ecosystems and human well-being. *Ecology and Society*. 21. 11.
- Edwards, D.P., Tobias, J.A., Sheil, D., Meijaard, E., Laurance, W.F. (2014). Maintaining ecosystem function and services in logged tropical forests. *Trends in ecology & evolution*. 29. 511-520.

- Fagerholm, N. (2016). Importance of ecosystem services from agroforestry for local people, 3rd European Agroforestry Conference Montpellier, 23-25 May 2016. EURAF.
- Fagerholm, N., Oteros-Rozas, E., Raymond, C.M., Torralba, M., Moreno, G., Plieninger, T. (2016). Assessing linkages between ecosystem services, land-use and well-being in an agroforestry landscape using public participation GIS. *Applied Geography*. 74. 30-46.
- Fedele, G., Locatelli, B., Djoudi, H. (2017). Mechanisms mediating the contribution of ecosystem services to human well-being and resilience. *Ecosystem services*. 28. 43-54.
- Feintrenie, L., Cifuentes Espinosa, J.A., Dos Santos Moreira, N., Bustillo Vazquez, E., Sibelet, N., Gutiérrez-Montes, I., Vermeulen, C. (2019). Forest or agroforestry systems, farmers value trees for ecosystem services provision in Nicaragua. CIRAD.
- Garrity, D.P. (2004). Agroforestry and the achievement of the Millennium Development Goals. *Agroforestry systems*. 61. 5-17.
- Hori, J., Makino, M. (2018). The structure of human well-being related to ecosystem services in coastal areas: A comparison among the six North Pacific countries. *Marine Policy*. 95. 221-226.
- Huang, J., Ji, M., Xie, Y., Wang, S., He, Y., Ran, J. (2016). Global semi-arid climate change over the last 60 years. *Climate Dynamics*. 46. 1131-1150.
- Iiyama, M., Derero, A., Kelemu, K., Muthuri, C.,
 Kinuthia, R., Ayenkulu, E., Kiptot, E., Hadgu,
 K., Mowo, J., Sinclair, F.L. (2017).
 Understanding patterns of tree adoption on farms in semi-arid and sub-humid Ethiopia.
 Agroforestry systems. 91. 271-293.
- Jose, S., Bardhan, S. (2012). Agroforestry for biomass production and carbon sequestration: an overview. *Agroforestry systems*. 86. 105-111.

- Karuma, A.N., Gachene, K., Charles, K., Msanya, B., Mtakwa, P., Amuri, N., Gicheru, P. (2014). Soil morphology, physico-chemical properties and classification of typical soils of Mwala District, Kenya.
- Kay, S., Graves, A., Palma, J.H., Moreno, G., Roces-Díaz, J.V., Aviron, S., Chouvardas, D., Crous-Duran, J., Ferreiro-Domínguez, N., de Jalón, S.G. (2019). Agroforestry is paying off—Economic evaluation of ecosystem services in European landscapes with and without agroforestry systems. *Ecosystem services*. 36. 100896.
- Kenya National Bureau of Statistics. (2010). Population census results of Kenya by the year 2009. Government Printers: Nairobi, Kenya. http://www.afdevinfo.com/htmlreports/org/org_33469.html.
- Lal, R. (2015). Restoring soil quality to mitigate soil degradation. *Sustainability*. 7. 5875-5895.
- Liebenow, D.K., Cohen, M.J., Gumbricht, T., Shepherd, K.D., Shepherd, G. (2012). Do ecosystem services influence household wealth in rural Mali? *Ecological Economics*. 82. 33-44.
- Mace, G., Schreckenberg, K., Poudyal, M. (2018). Ecosystem services for human wellbeing: trade-offs and governance. Taylor & Francis.
- Maingi, L.N. (2019). Sustainable utilization of woodfuel in selected rural sites of Mwala subcounty, Machakos County, Kenya.
- Maluki, J., Kimiti, J.M., Nguluu, S.N., Musyoki, J. (2016). Adoption levels of agroforestry tree types and practices by smallholders in the semi-arid areas of Kenya: A case of Makueni County.
- Mbow, C., Smith, P., Skole, D., Duguma, L., Bustamante, M. (2014). Achieving mitigation and adaptation to climate change through sustainable agroforestry practices in Africa. *Current Opinion in Environmental Sustainability*. 6. 8-14.

- Meijer, S.S., Catacutan, D., Ajayi, O.C., Sileshi, G.W., Nieuwenhuis, M. (2015). The role of knowledge, attitudes and perceptions in the uptake of agricultural and agroforestry innovations among smallholder farmers in sub-Saharan Africa. *International Journal of Agricultural Sustainability*. 13. 40-54.
- Mercer, D.E., Li, X., Stainback, A., Alavalapati, J. (2017). Valuation of agroforestry services. *In:* Schoeneberger, Michele M.; Bentrup, Gary; Patel-Weynand, Toral, eds. 2017. Agroforestry: Enhancing resiliency in US agricultural under changing landscapes conditions. Gen. Tech. Report WO-96. DC: Department of Washington. US Agriculture, Forest Service.63-72.
- Mugenda, O.M., Mugenda, A.G. (2003). Research methods. *Quantitative and qualitative approaches* 46-48.
- Nardi, P.M. (2018). Doing survey research: A guide to quantitative methods. Routledge.
- Nzilu, W.B. (2015). Farmer's perception and its impacts on adoption of new agroforestry tree (*Gliricidia sepium*) in Mwala Division, Kenya. Kenyatta University.
- Ofori, D.A., Gyau, A., Dawson, I.K., Asaah, E., Tchoundjeu, Z., Jamnadass, R. (2014). Developing more productive African agroforestry systems and improving food and nutritional security through tree domestication. *Current Opinion in Environmental Sustainability*. 6. 123-127.
- Owombo, P., Idumah, F., Adepoju, A. (2018). Analysis of Farmers' Perception and Adoption of Agroforestry Technology as Climate Change Mitigation Strategy in Edo State, Nigeria. World News of Natural Sciences. 21. 16-27.
- Pinho, R.C., Miller, R.P., Alfaia, S.S. (2012). Agroforestry and the improvement of soil fertility: a view from Amazonia. *Applied and environmental soil science*, 2012.
- Quandt, A., Neufeldt, H., McCabe, J.T. (2018). Building livelihood resilience: what role does

- agroforestry play? *Climate and Development*1-16.
- Quandt, A.K., Neufeldt, H., McCabe, J.T. (2017). The role of agroforestry in building livelihood resilience to floods and drought in semiarid Kenya. *Ecology and Society*. 22.
- Temesgen, H., Wu, W., Shi, X., Yirsaw, E., Bekele, B., Kindu, M. (2018). Variation in ecosystem service values in an agroforestry dominated landscape in ethiopia: Implications for land use and conservation policy. *Sustainability*. 10. 1126.
- Toth, G.G., Nair, P.R., Jacobson, M., Widyaningsih, Y., Duffy, C.P. (2017). Malawi's Energy Needs and Agroforestry: Adoption Potential of Woodlots. *Human ecology*, 45, 735-746.
- Turkelboom, F., Leone, M., Jacobs, S., Kelemen, E., García-Llorente, M., Baró, F., Termansen, M., Barton, D.N., Berry, P., Stange, E. (2018). When we cannot have it all: Ecosystem services trade-offs in the context of spatial planning. *Ecosystem services*. 29. 566-578.
- Waldron, A., Garrity, D., Malhi, Y., Girardin, C., Miller, D., Seddon, N. (2017). Agroforestry can enhance food security while meeting other sustainable development goals. *Tropical Conservation Science*. 10. 1940082917720667.